ENGINE POWERED ROUGH TERRAIN SCISSOR LIFTS

1323RD (4389RD)

Compliant with CE/ANSI/EAC/AS standards

PRODUCT HIGHLIGHTS

Excellent Performance

- Powerful platform capacity for unprecedented efficiency
- Two-way extendable platform, spacious working platform
- Wide-angle tilt, one-click outrigger leveling

Strong Off-Road Performance

■ Stable movement, copes well with potholed ground

Easy Maintenance

- Integrated pipeline assembly, convenient for troubleshooting
- Double-door design for easy maintenance, spacious area for maintenance
- Drawer-type engine compartment, easy maintenance

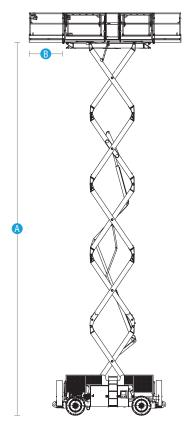


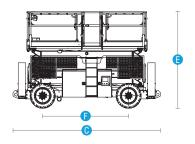
Standard Features		
4 WD × 2 WS	Forklift pockets and lifting points	Proportional control
Manual storage box	Flashing beacon	Emergency lowering system
Emergency stop	Electrophoretic painting	Tilt protection system
Foldable guardrail	Non-marking tires	Trackunit connector
Overload sensing system	Oscillating axle	Fault diagnosis system
White noise alarm	Dual extension deck	Pipe rack ready
Options & Accessories		
AC power to platform	EQSS/Protector	Pipe racks
Platform work light	Battery isolator	




ENGINE POWERED ROUGH TERRAIN SCISSOR LIFTS 1323RD (4389RD) Compliant with CE/ANSI/EAC/AS standards

Model	1323RD (4389RD)	
Dimensions		
Max Working Height	15.1 m (49'6.5")	
A Max Platform Height	13.1 m (42'11.7")	
B Max Horizontal Reach	1.5 m/1.2 m (4'11.1"/3'11.2")	
C Length-Stowed (With/Without outriggers)	4.88 m (16')	
D Width-Stowed	2.28 m (7'5.7")	
E Height-Stowed (Rails Folded)	2.22 m (7'3.4")	
E Height-Stowed (Rails Unfolded)	2.98 m (9'9.3")	
F Wheelbase	2.84 m (9'3.8")	
Ground Clearance	0.36 m (1'2.2")	
Platform Size (L×W×H)6.5 m Platform	3.96 m×1.82 m×1.1 m (13'×6'×3'7")	
Platform Size (L×W×H)7.4 m Platform	4.84 m×1.82 m×1.1 m (15'10.6"×6'×3'7")	
	Performance	
Platform Capacity	680 kg (1,499 lbs)	
Extension Platform Capacity	227 kg (500 lbs)	
Max Platform Occupants (Indoor/ Outdoor)	7 Persons/7 Persons	
Drive Speed (Stowed)	0~6.1 km/h (0~3.8 mph)	
Drive Speed (Raised)	0~1.1 km/h (0~0.68 mph)	
Lift Time (Unloaded)	50 s∼60 s	
Lower Time (Unloaded)	34 s∼44 s	
Gradeability	50%	
Tilt Rating (Front-to-back)	3°	
Tilt Rating (Side-to-side, outriggers retracted/deployed)	2°/0.8°	
Max Outrigger Levelling (Front-to- back)	7°	
Max Outrigger Levelling (Side-to-side)	12°	
Turning Radius (Inside/Outside)	2.2 m/5.3 m (7'2.6"/17'4.7")	
Tire Spec/Type	315/55D20/foam-filled	
	Power	
Drive × Steer	4WD×2WS	
Engine	Yanmar 4TNV88-BDFLTC 34.5kW (China 3)	
Hydraulic Tank Capacity	140L (30.8gal (UK)/37gal (US))	
Fuel Tank Capacity	110L (24 gal (UK)/29gal (US))	
Battery	12 V, 110 Ah	
System Voltage	12 VDC	
	Weight	
Weight	7,700 kg (16,976 lbs)	







CE/ANSI/EAC/AS

Standards Compliance